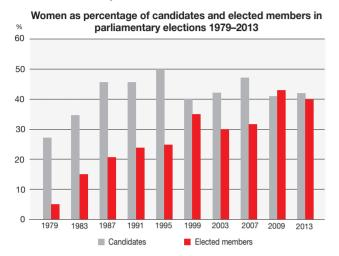
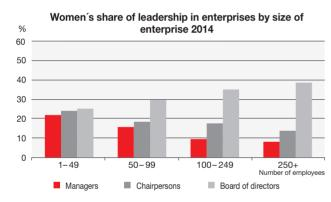
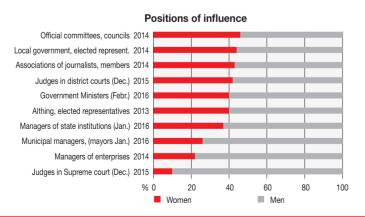
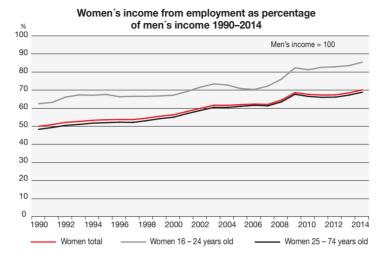
Influence and power



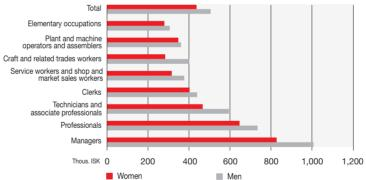




Income and wages











Borgartun 21a · 105 Reykjavík Tel: (+354) 528 1000 · Fax: (+354) 528 1099 www.statice.is · information@statice.is

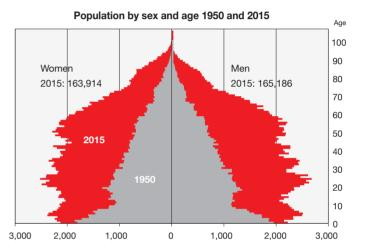


Tel: (+354) 545 8100 · Fax: (+354) 551 9165 www.velferdarraduneyti.is · postur@vel.is

Source: Statistics Iceland www.statice.is

Women and Men in Iceland 2016

Population

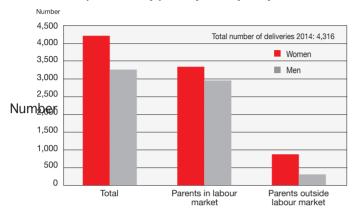


Population 2014

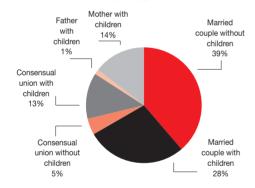
	Women	Men
Mean population	163,134	164,252
0-14 years, %	20	21
15-64 years, %	66	67
65 and older, %	14	12
Immigrants as percent of total population ¹	9.0	8.3
Life births	2,142	2,233
Total fertility rate	1.9	
Mean age of mothers/fathers, first child	27.3	30.1
Mean age of spouses, first marriage ²	32.7	34.6
Deaths total	999	1,050
Deaths per 1,000 pop.	6.1	6.4
Infant mortality	2.8	1.3
Average life expectancy at birth, years	83.6	80.6

 $^{^{1}}$ Immigrant is an individual born abroad with both parents of foreign origin 2 In 2011

Parents in paid maternity/paternity leave by birthyear of child 2014

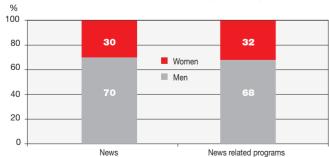


Families 2015



Media

Interviewees in news and news related programs by gender 2014–2015

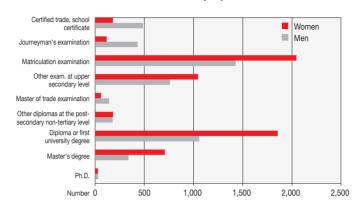


Note: Interviewees in news and news related programs at RUV and 365 midlar (Bylgjan and Stöð 2) 1 September 2014 – 31 August 2015.

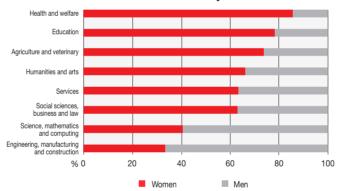
Source: Creditinfo for the Ministry of Welfare (2015).

Education

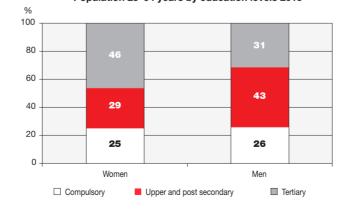
Graduations by diploma 2012/2013



Graduations at tertiary level 2012/2013

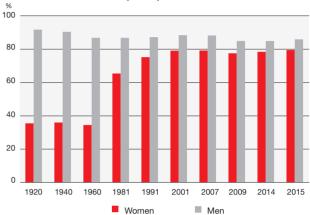


Population 25-64 years by education levels 2015



Labour Market





Labour market 2015

	Women	Men
Labour force, number	91,300	100,000
Percent division of labour force	48	52
Economic activity rate, 16-74 years, %	79	86
Percent of employed, 16-74 years, %	76	82
Percent of employed full-time		
(35+ hours per week), %	66	86
Percent of employed part-time		
(<35 hours per week), %	34	14
Average working hours per week	36	44
Average working hours per week, full-time	41	48
Rate of unemployment, %	4.1	3.9

Occupations 2015

